Navigating SAS

The Standards Aligned Systems (SAS) is the Pennsylvania Department of Education's model for achieving consistent, standards-based, sustainable educational improvement across the Commonwealth's public education system.

Teachers can participate in a virtual community that allows them to access important information while encouraging the sharing of educational resources that are fully aligned to the Pennsylvania Academic and Core Standards.

Creating a SAS Account:

- 1. Navigate to the web address: http://www.pdesas.org/
- 2. Click the Join Now button.



3. Enter your First Name, Last Name, and professional Email address.

				First Name				
				Betty				
				Last Name Teacher				
				Email				
Password				bteacher@pa.gov				
•••••								
Confirm Password			4.	Enter a Password , and then	Сог	nfirm the r	new	
•••••				Password by typing it again.			10-10-	
Submit			Νοτ	re: Passwords must contain at least 6 characters (numbers or letters).				
		L.						

- 5. Click the **Submit** button.
- 6. Once registered, your **Name** should appear in the upper-right hand corner of the page.

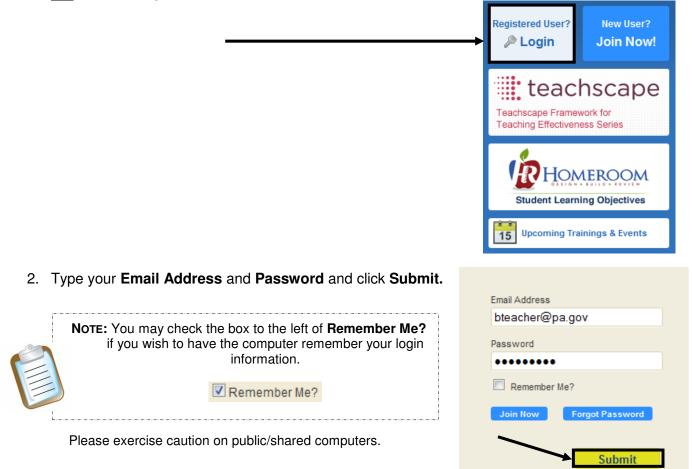
	Department of Education		Welcome, Betty	come, Betty 🛛 Logout 🎬 Teacher Tools 🔞 Home 🔅 Help			
SAS 😣	Standards Aligned System				Search Q Advanced Search		
Standards	Assessment	Curriculum Framework	Instruction	Materials & Resources	Safe & Supportive Schools		

Logging in to SAS

1. First, click the Login link

Pennsylvania DEPARTMENT OF EDUCATION SASS Constraints Standards System			Welcome, Gue	Login 🔚 Teacher Tools	s 👩 Home 🛟 Help
			Search Q Advanced Search		
Standards	Assessment	Curriculum Framework	Instruction	Materials & Resources	Safe & Supportive Schools

OR click the Login button.

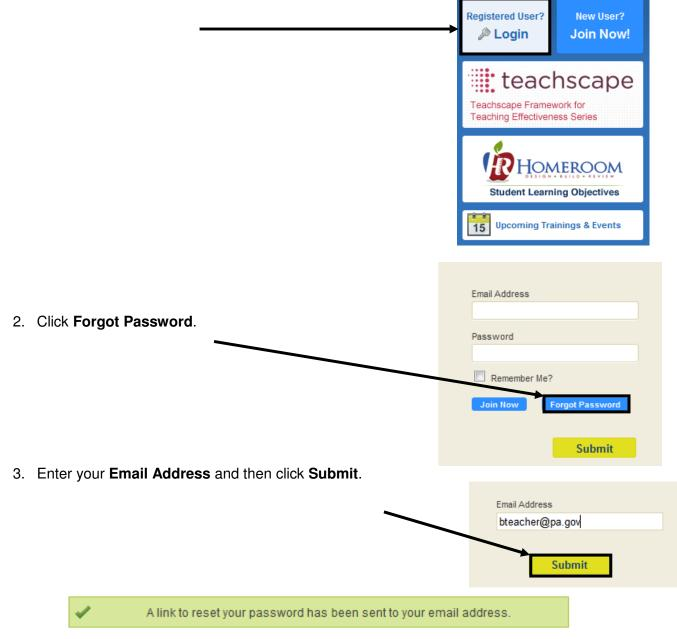


Forgot Password

1. First, click the Login link

Pennsylvania Department OF EDUCATION SAS Standards Aligned System			Welcomp, Gu	Login Teacher Tools	s 🔬 Home 🛟 Help	
			Search Q			
			Advanced Sear			
Standards	Assessment	Curriculum Framework	Instruction	Materials & Resources	Safe & Supportive Scho	

OR click the Login button.



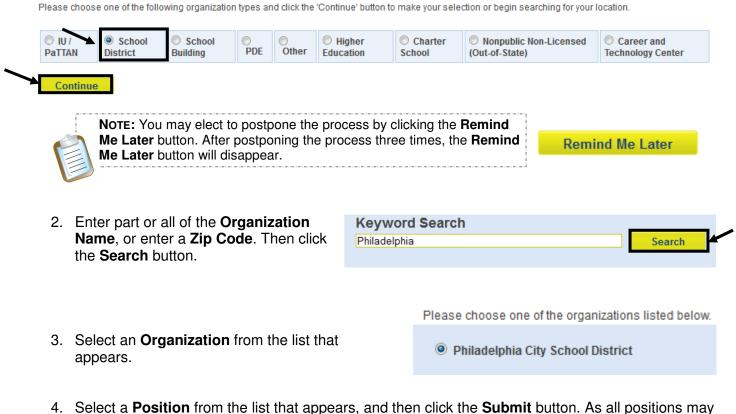
4. Follow the instructions contained within the email to reset your password. For immediate concerns, please call the **SAS Help Desk** toll free at 1-877-9PDESAS (1-877-973-3727) or via email at <u>helpdesk@pdesas.org</u>.

Account Verification

The **Account Verification** process verifies your email address, and updates your profile to include information about your organization and current position.

1. When you log in to the SAS Portal, you will be presented with the **Account Verification** screen. Select one of the **Organization Types**, and then click **Continue**.

Thank you for using the SAS portal. Please take a moment to update your profile. Upon submission of your profile information, an email will be sent to your registered email account. This email will contain a link to our account activation page which will verify your email address and complete the update process.



4. Select a **Position** from the list that appears, and then click the **Submit** button. As all positions may not be represented, please choose one from the list that best describes you.

Academic Intervention Services	🔘 Dean	C Library Media Specialist	School Psychologist
Adjunct Faculty	District Administrator	Parent/Guardian	Special Education Teacher
Assistant Principal	© ESL Teacher	PaTTAN Consultant	Speech Therapist
Assistant Superintendent	Graduate Student	PaTTAN Director	Staff Developer
Community Member	\bigcirc Health, Safety, and Physical Education Teacher	© PDE Staff	◎ Superintendent
Consultant	Higher Education Faculty	Principal	🔘 Teacher
Counselor (Other)	Interpreter	Reading Specialist	Technology Coordinator
CTE Instructional Coach	◯ IU Coordinator	C Resource Specialist	 Technology Integration Specialist/Coach
CTE Instructor	IU Executive Director	School Counselor	O Undergraduate Student
Curriculum Coordinator	○ IU Supervisor		
			Submit Remind Me Later

5. An email message will be sent to the email address you used to register for your SAS account. The email contains a link to our **Account Activation** page, which will verify your email address and activate your SAS account. You may continue working within the SAS portal while waiting for the email message to arrive.

If you do not receive the email within a reasonable amount of time (approximately 15 minutes), please check your *"Junk Email"* folder. The email may have been diverted to that folder within your email account, or blocked by the spam filter on your email server. For immediate assistance, please contact the Help Desk toll free at 1-877-973-3727 or via email at <u>helpdesk@pdesas.org</u>.

An email has been sent to the email address you have used to sign up for your SAS account. This email contains a link to our account activation page, which will verify your email and activate your SAS account.

Please note that occasionally the email is delivered to your "Junk Email" or "Bulk Email" folder. If you requested an email, and have not received that email within 15 minutes, please check your junk email folder in case it was delivered there.

6. The email will read:

Hello,	
We have received a request to activate an account associated with this email address. If you have NOT initiated this request, please ignore this message, or contact the SAS Help Desk to report this incident.	
In order to complete your registration, you need to activate your account by clicking the following link:	
http://www.pdesas.org/module/edfx/profile/6/EmailVerification.ashx	
Accounts that are not confirmed within 72 hours will be removed from the system.	-
If you have any questions or need assistance, please <u>Contact Us</u> , or call our toll free Help Desk at 1-877-973-3727.	
	We have received a request to activate an account associated with this email address. If you have NOT initiated this request, please ignore this message, or contact the SAS Help Desk to report this incident. In order to complete your registration, you need to activate your account by clicking the following link: <u>http://www.pdesas.org/module/edfx/profile/6/EmailVerification.ashx</u> Accounts that are not confirmed within 72 hours will be removed from the system. If you have any questions or need assistance, please <u>Contact Us</u> , or call our toll free

7. Click on the hyperlink within the email. You will be taken back to the SAS portal, where you will receive the following message:

Email Verification

Account Activation

Your email address has been verified. Please click the 'Continue' button to continue using SAS. Thank you!

NOTE: You need to be logged in to your SAS account to receive this message.			Continue	
	Νοτε:	You need to be logged in to your SAS account to receive this message.		

8. Click the **Continue** button to close the window and continue using SAS.

11